for sustainable transport



Healthy Transport: The role of active and sustainable travel

Colin Howden, Director, Transform Scotland with input from Hisashi Kuboyama & Anna Brand, Transform Scotland

> Public Health Information Network for Scotland seminar "Assessing Interventions" session Glasgow, Friday 6 September 2013



• The national sustainable transport alliance



- The national sustainable transport alliance
- Works across all areas of sustainable transport



- The national sustainable transport alliance
- Works across all areas of sustainable transport
- Over 60 members organisations from private, public and third sectors.



Today's Presentation

- Scottish transport context
- Active travel & public health
- Economic benefits of a shift to active travel
- Policy context
- Key recommendations





Scottish transport context


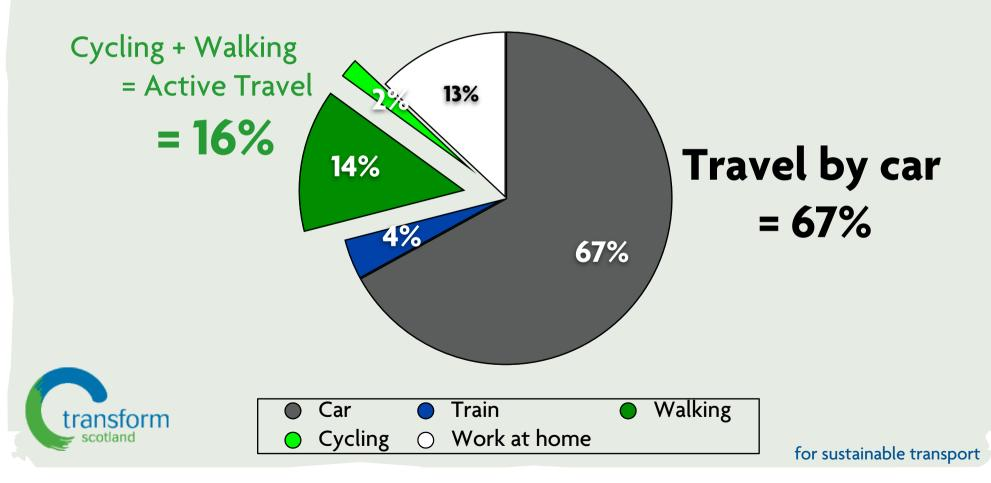




Photo by ensee_89 – http://flic.kr/p/4uWf8J for sustainable transport

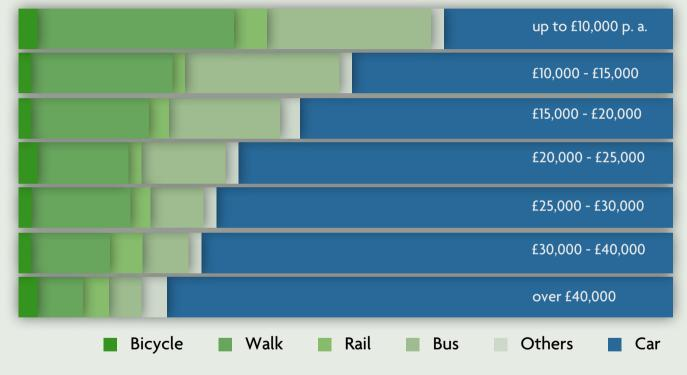
We have developed a transport system that is heavily car-reliant

Modes of travel to work in Scotland (2011)



Lower income groups are more dependent on

Public Transport & Active Travel

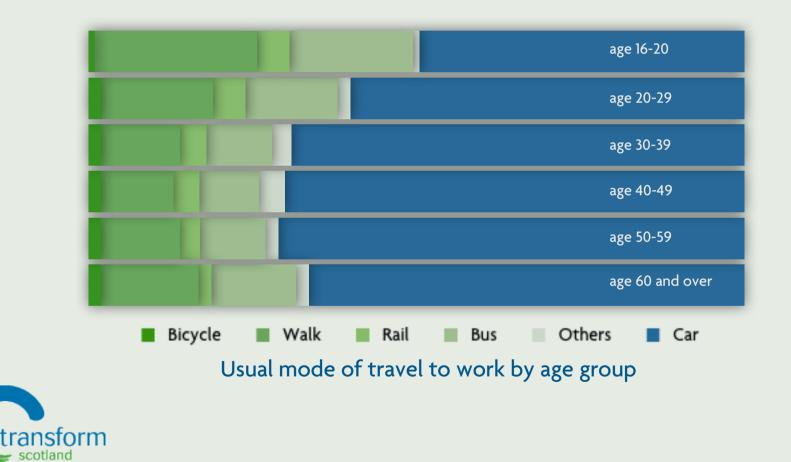


Usual mode of travel to work by annual net household income

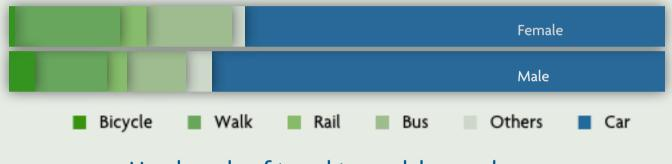


Younger people are more dependent on Public

Transport & Active Travel



Women are more dependent on Public Transport & Active Travel



Usual mode of travel to work by gender



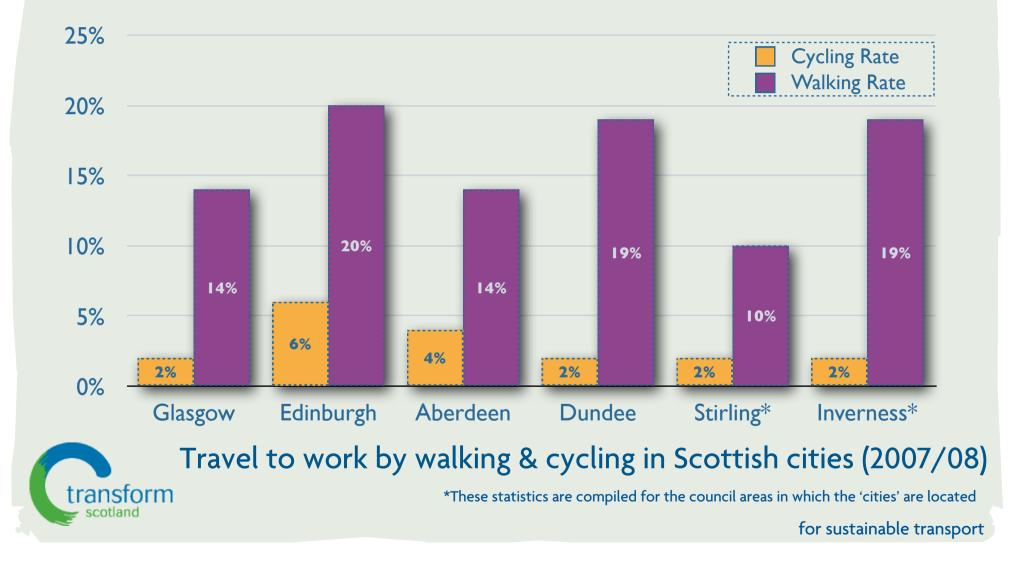
So here's your typical car user!



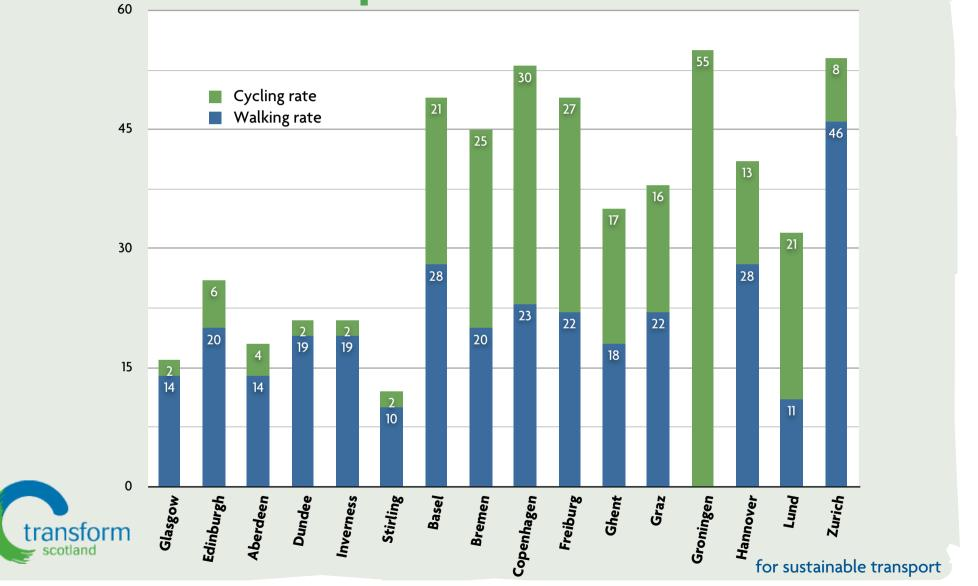
Source: http://www.topspeed.com/cars/car-news/jeremy-clarkson-guotes-ar37265.html



Active travel use varies across Scottish cities...



... but we're performing very poorly on active travel by Continental comparisons



Active travel & public health





Cycle parking in Lund, Sweden. Photo by scratch n sniff – http://flic.kr/p/cCyN5

We know that vehicle pollution harms public health

THIS END KILLS MORE PEOPLE THAN THIS END.





Air pollution and public health

Wales

Northern Ire

About us



What we do How you can help

Research centre

Home » WWF Articles

Press centre

Safeguarding the natural world

Tackling climate change

Changing the way we live

Campaigning

Marking with

Scotland's cities miss pollution

Join WWF

targets

27 December 2011 Time to get a grip on road traffic

Scotland's most polluted stree

Parts of Scotland are failing to meet targets on air pollution, according to figures highlighted by an environmental campaign group.

Friends of the Earth Scotland (FoES) has drawn up a list of the most polluted streets in the country.

It said Scotland has yet to meet air quality targets that should have been achieved by 2005 in spite of the risks to health

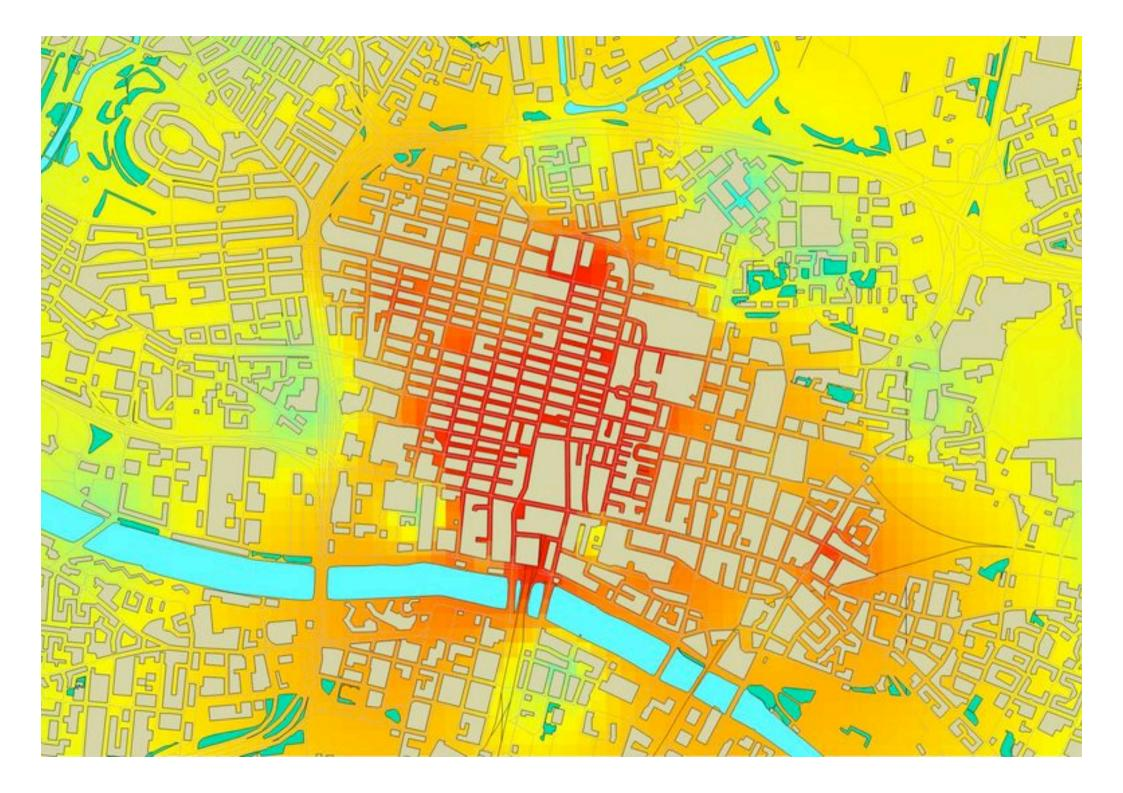


Air pollution is claim environmental threat



2-3,000

Scots die as a result of air pollution



Active Travel



http://www.manchesterfoe.org.uk/loveyourbike/fast-lane-fat-lane-ad-campaign-2006/

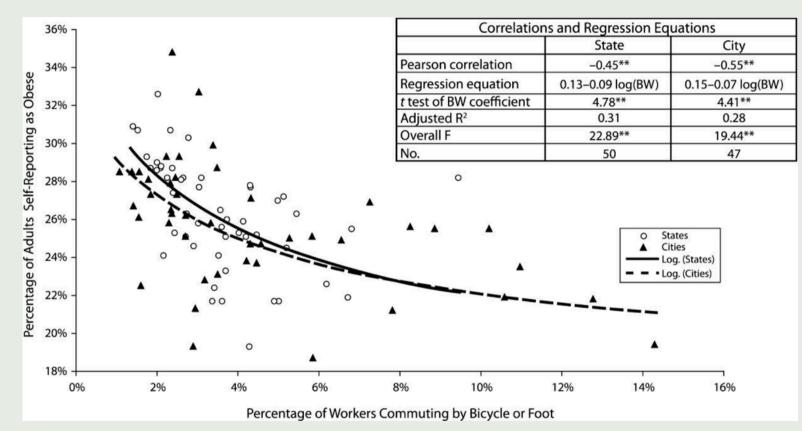


Is Scotland's **Obesity** problem a product of car dependency?

Active travel and obesity rates: international comparisons



US evidence on active travel & obesity rates





Relationship between share of workers <u>commuting by bicycle or foot</u> and selfreported <u>obesity levels</u>: 50 US States and 47 of the 50 largest US cities, 2007

Economic benefits







'Towards a Healthier Economy' report (2008)




Moving to a 13% cycle rate would bring.... £1-2bn savings/year

And a **27%** cycle rate **£2-4bn** savings/year

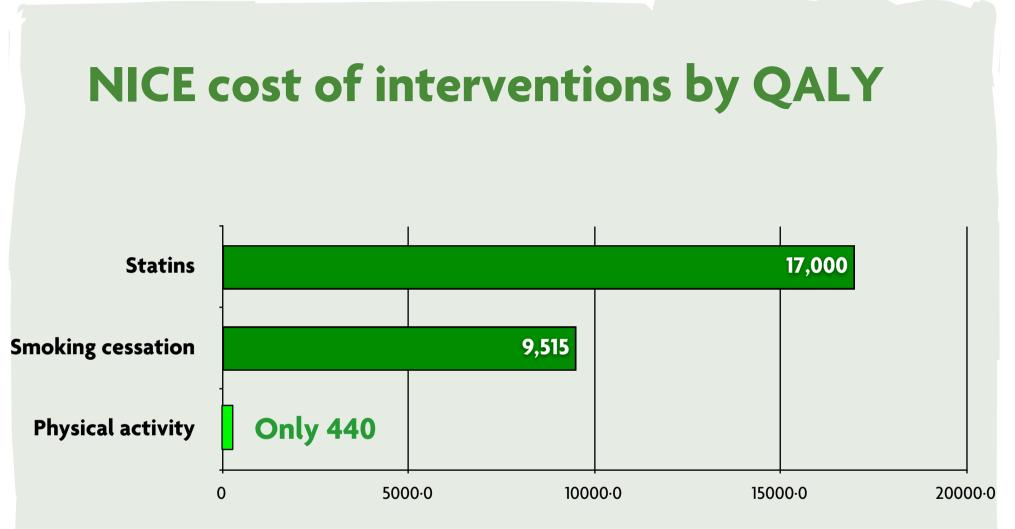


'Cycling is good for health and the economy' (GCPH, May 2013)




 Levels of cycling into and out of Glasgow city centre had increased by more than 25% since 2009

• Annual health economic benefit accruing from cycle trips into and out of Glasgow city centre in 2012 was more than £4m.

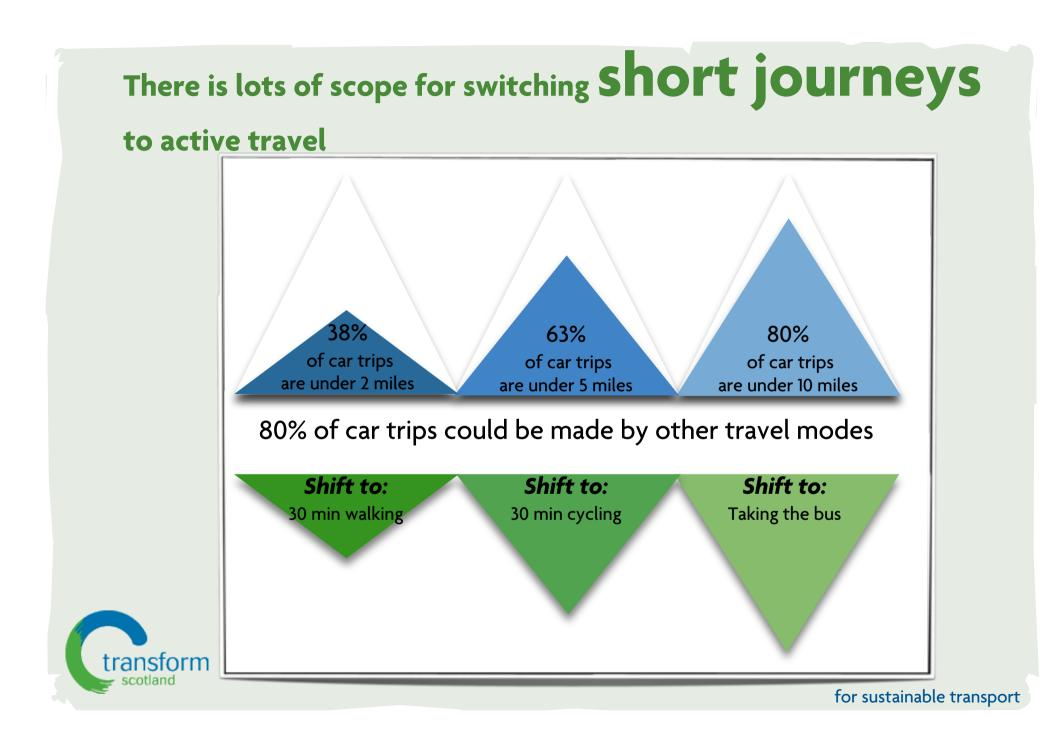


Maximum figures cited for each intervention. Ranges were £10,000 to £17,000 for Statins, £221 to £9,515 for Smoking cessation, and £20 to £440 for physical activity interventions.


Political context







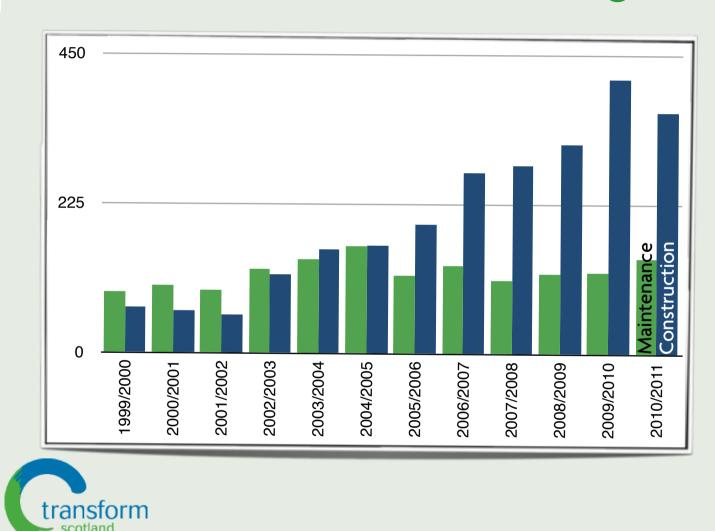
Scottish Government target for cycling



Scottish Government Cycling Action Plan for Scotland (2010, refresh published 2013):

By 2020, **10%** of all journeys taken in Scotland will be by bike.

However, the Scottish Government's expenditure priorities have moved towards **new road-building**



- Road spending increased by almost 40% in the five years since 2007
- The active travel budget remains stuck at around 1% of the overall transport budget
- The transport budget has increased in recent years — so austerity cannot be blamed.

Comparison of Investment in Cycling Per Capita

Countries	Spending per capita	Cycling rate
Scotland	£2-3	2%
UK	£1	1%
Norway	£8.50	4%
Netherlands	£25	27%
Cities	Spending per capita	Cycling rate
Amsterdam	£26	35%
Copenhagen	£8-9	37%



Figures based on: John Pucher and Ralph Buehler, 'Making Cycling Irresistible; Lessons from the Netherlands, Denmark and Germany', *Transport Reviews*, 28:4, 495-528; Scottish Government, *Cycling Action Plan for Scotland*, June 2010, <u>http://www.scotland.gov.uk/Resource/Doc/316212/0100657.pdf</u>.

Key recommendations























Active Travel, Active Scotland

ACTIVE TRAVEL, ACTIVE SCOTLAND

Our journey to a sustainable future



 Published jointly by Cycling Scotland, Living Streets Scotland, Paths for All, Sustrans Scotland, and Transform Scotland

 Sets out detailed recommendations for delivering active travel in Scotland.

See also Paths for All 'Active Travel Case Studies' for evidence of successful active travel projects.

Some key recommendations

Scottish Government:

- 10% of the transport budget should be devoted to active travel. This would allow delivery of:
 - Cycling Action Plan for Scotland
 - (forthcoming) National Walking Strategy



Some key recommendations

Scottish Government:

- 10% of the transport budget should be devoted to active travel. This would allow delivery of:
 - Cycling Action Plan for Scotland
 - (forthcoming) National Walking Strategy

Local Authorities:

 Implement 'Designing Streets': make streets more friendly for cyclists and pedestrians



And something you could do tomorrow!

Pedal On UK: Glasgow

🖬 💌 😰 💱 🖂 🚺 🖉 0





Date Saturday 7 September 2013 11:00 - 16:00 Venue Kelvingrove Park (near Skate Park), G3 7SE



Thank You

Reports are available from our website.

http://www.transformscotland.org.uk

colin.howden @transforms cotland.org.uk





References

- Slide 5: Transport Scotland (2012) 'Transport and Travel in Scotland 2011'.
- Slide 6: Transport Scotland (2011) Scottish Transport Statistics 2011, p. 245. Table 11.18.
- Slide 7: Transport Scotland (2011) Scottish Transport Statistics 2011, p. 245. Table 11.18.
- Slide 8: Transport Scotland (2011) Scottish Transport Statistics 2011, p. 245. Table 11.18.
- Slide 10: Transform Scotland Trust (2010) 'Civilising the Streets'
- Slide 11: Transform Scotland (2012) 'Warning Signs
- Slide 14: Sunday Herald 'Air pollution: the mass killer that keeps on killing', 19 May 2013. Available at <u>http://www.robedwards.com/2013/05/air-pollution-the-mass-killer-that-keeps-on-killing.html</u>
- Slide 15: Sunday Herald 'Air pollution: the mass killer that keeps on killing', 19 May 2013. Available at <u>http://www.robedwards.com/2013/05/air-pollution-the-mass-killer-that-keeps-on-killing.html</u>



References

- Slide 17: Data on active travel from <u>http://policy.rutgers.edu/faculty/pucher/TRNWesternEurope.pdf</u> Data on obesity from OECD <u>http://www.oecd.org/health/49716427.pdf</u>
- Slide 18: Pucher J, Buehler R, Bassett DR, Dannenberg AL. (2010) 'Walking and cycling to health: a comparative analysis of city, state, and international data' in American Journal of Public Health, Oct. 2010. Available at <u>http://www.ncbi.nlm.nih.gov/pubmed/20724675</u>
- Slide 22: UK Department of Health 'Cost Effectiveness Evidence for Physical Activity Programmes: Evidence from the Local Exercise Action Pilots funded by the Department of Health'. Available at <u>http://www.pan-wm.org.uk/resources/</u>
 <u>Microsoft_Word_-_Cost_Effectiveness_Evidence_for_Physical_Activity_Programmes_-_Document_4.pdf</u>
- Slide 24: Transform Scotland (2012) 'Warning Signs'
- Slide 26: Transform Scotland (2012) 'Warning Signs'

